

ARM-2 **AUXILIARY RELAY MODULE**



UL Listed: For use with the PFC-4410RC Series

Dimensions: 2 1/4" x 3 1/2" x 3"

Weight: .315 lb.

Assembly: Socketed relay in plastic mounting track

Power Requirements: 40mA at 24VDC

Contact Ratings:

Each relay has DPDT contacts, Rated at 10 amps resistive, 120/240VAC, 0-30VDC

Stock number: 3004725

The ARM-2 Auxiliary Relay Module is a UL listed option when factory installed in the Potter PFC-4410RC Series.

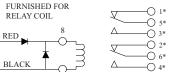
When the ARM-2 is used the additional power required for this relay module must be subtracted from the total circuit current available. See PFC-4410RC Manual #5403550. The ARM-2 Auxiliary Relay Module is a non-supervised DPDT Relay designed to be activated

by 24VDC Indicating and/or Releasing, polarity reversing circuits. The module can be used for fan shutdown, door release, elevator recall, etc.

Note: One to four ARM-2 modules in the PFC-4410RC series may be utilized to provide multiple auxiliary functions.

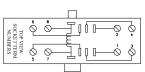
Wiring

18" WIRE LEADS



* NUMBERS REFER TO SOCKET TERMINALS NOT RELAY PINS.

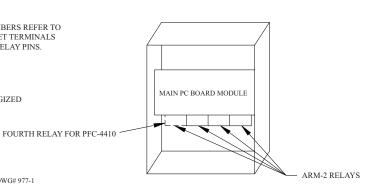




RELAY SHOWN DE-ENERGIZED

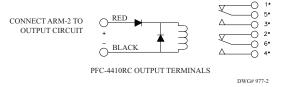
DWG# 977-1

Placement In PFC-4410RC Series Control Unit



ARM-2/PFC-4410RC Installation Hook-Up Diagram

All relays shown in non-activated condition



Notes:

- * Numbers refer to socket terminals not relay pins.
- Auxiliary relay operation is determined by programming of the PFC-4410RC Series panel. Consult the appropriate manual for further information.

Potter Electric Signal Company • 2081 Craig Road, St. Louis, MO, 63146-4161 • Phone: 800-325-3936/Canada 888-882-1833 • www.pottersignal.com